One-touch Fittings Manifold **KM Series**

RoHS

Compact piping possible. Manifold piping possible. Many varieties (40 types) are available.

One-touch fittings give the most efficient operation.





Model

Model	Por	ting	No. of	Port B	Р	ort A siz	ze
iviodei	Port A	Port B	Port A	size	ø4	ø6	ø8
				ø8	•		
KM11	One-touch fitting	One-touch fitting	6, 10	ø10		•	
				ø12			•
KM12	One-touch fitting	Rc female thread	6, 10	Rc 1/4	•	•	
KIVITZ	One-touch litting	Tio icinale tilicad	0, 10	Rc 3/8			•
				ø6	•		
KM13	One-touch fitting	One-touch fitting	3	ø8	•	•	
				ø10		•	•
				ø6, R 1/8	•		
				ø6, R 1/4	•		
				ø6, R 3/8	•		
		One-touch fitting		ø8, R 1/8	•	•	
KM14	One-touch fitting	R male thread	3	ø8, R 1/4	•	•	
				ø8, R 3/8	•	•	
				ø10, R 1/4		•	•
				ø10, R 3/8		•	•
				ø10, R 1/2		•	•
		One-touch fitting		ø6	•		
KM15	One-touch fitting	Rod	3	ø8	•	•	
		1100		ø10		•	•
KM16	One-touch fitting	One-touch fitting	3	ø4	•		
KIVITO	One-touch litting	One todor many	,	ø6	•	•	

Applicable Tubing

Tubing material	FEP, PFA, Nylon, Soft nylon (1), Polyurethane
Tubing O.D.	ø4, ø6, ø8, ø10, ø12
Note 1) Soft nylon tubing is not	compatible with water.

Specifications

Made to Order (Refer to page 171 for details.)

Specifications												
Model	KM11	KM11 KM12 KM13 KM14 KM15 KM16										
Fluid		Air/Water (2)										
Operating pressure range		-100 kPa to 1 MPa										
Proof pressure			3 N	/IPa								
Ambient and fluid temperature			-5 to 60°C, Water: 0	to 40°C (No freezing)								
Thread	_	JIS B 0203 (Taper thread for piping) JIS B 0203 (Taper thread for piping) —										
Accessory	None	None Heagon socket head blank plug with seel: 1 pc. None None None None										

Note 2) The surge pressure must be under the maximum operating pressure.

Principal Parts Material

Model	KM11	KM12	KM13	KM14	KM15	KM16						
Body			PI	BT								
Stud	_	C3604	_	C3604	C3604-PBT	_						
Chuck		Stainless steel 304										
Guide			Stainless	steel 304								
Collet, Release button		РОМ										
Seal, O-ring		NBR										

KQ2

KQB2

KS KX

KF M

H/DL L/LL

KK

KK130

KDM KB

KR

KA

KQG2 KG

KFG2

MS

KKA KP

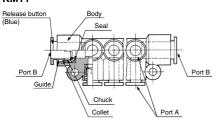
LQ

MQR

I IDK

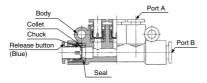
Construction

KM11



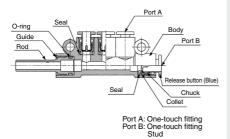
Port A: One-touch fitting Port B: One-touch fitting

KM13

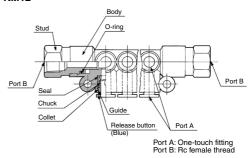


Port A: One-touch fitting Port B: One-touch fitting

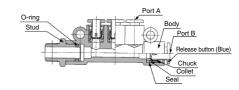
KM15



KM12

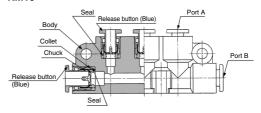


KM14



Port A: One-touch fitting Port B: One-touch fitting, R male thread

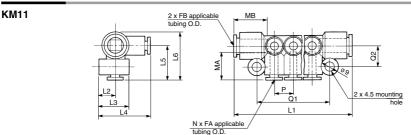
KM16



Port A: One-touch fitting Port B: One-touch fitting

One-touch Fittings Manifold **KM Series**

Dimensions



Applicable tub	ing O.D. (mm)	Model	l N	L1	L2		L4	L5	L6	P	Q1	Q2	МА	МВ	Port B	Weight
FA	FB	iviodei	N	L'	L2	L3	L4	Lo	6	-	Qı	Q2	IVIA	IVID	Min. port size	(g)
		KM11-04-08-6	6	65	10	18	29.5	19.5	27	10.6	40	12	16	18.5	_	19
4	•	KM11-04-08-10	10	86	10	10	29.5	19.5	21	10.6	61.5	12	10	10.5	0	26
6	10	KM11-06-10-6	6	76	10	19.5	31.5	21.5	31	13	47	13.5	17	21	7.5	29
0	10	KM11-06-10-10	10	102	10	19.5	31.5	21.5	31	13	73	13.5	' '	21	7.5	39
	12	KM11-08-12-6	6	85	11.5	22.5	35.5	24	34.5	15.5	55	14.7	18.5	22	_	41
•	12	KM11-08-12-10	10	116	11.5	22.5	35.5	24	34.5	15.5	86	14.7	16.5	22	9	57

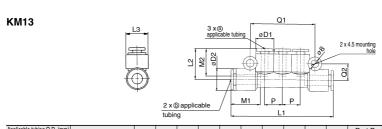
KM12

2 x T

2 x T

2 x 4.5 mounting hole tubing O.D.

Applicable tubing O.D. F (mm)	Connection thread Rc	Model	N	(Width across flats)	L1	L2	L3	L4	L5	L6	Р	Q1	Q2	М	Port B Min. port size	Weight (g)
	1/	KM12-04-02-6	6	47	89	40	40	00.5	40.5		400	40	40	40	,	65
4	1/4	KM12-04-02-10	10	17	110	10	18	29.5	19.5	29	10.6	61.5	12	16	6	72
6	1/4	KM12-06-02-6	6	17	99	10	10.5	31.5	21 5	21	13	47	13.5	17	7.5	81
0	74	KM12-06-02-10	10] '' [125	10	19.5	31.5	21.5	31	13	73	13.5	17	7.5	91
	3/8	KM12-08-03-6	6	19	108	11 5	22 5	35.5	24	34.5	15.5	55	14.7	18.5	9	97
0	98	KM12-08-03-10	10	19	139	11.5	22.5	33.3	24	34.5	15.5	86	14.7	16.5	, a	112



Applicable tu	bing O.D. (mm)	Model	øD1	øD2	L1	L2	12	L3 P Q1	Q2	M1	M2		Weight	
(a)	(b)	Model	וטש	902		LZ	LJ	F	QΙ	QZ	IVI	IVIZ	Min. port size	(g)
4	6	KM13-04-06-3	10.4	12.8	60	18	13	10.4	38.2	9.9	17	16	4.5	11
-	8	KM13-04-08-3	10.4	15.2	63.5	19	15.5	10.4	36.2	11.1	18.5	10	6	14
6	8	KM13-06-08-3	12.8	15.2	70.5	20	15.5	12.8	45.4	11.1	18.5	17	6	16
	10	KM13-06-10-3	12.6	18.5	74.5	21	19	12.0	45.4	12.8	21	17	7.5	22
8	10	KM13-08-10-3	15.2	18.5	81.5	22.5	19	15.2	52.6	12.8	21	18.5	7.5	26

Click here for applicable color caps.



KQ2

KQB2

KM

KF

M H/DL L/LL

KC

KK

KK130

DM KDM

KB

KR

KA

KQG2 KG

KFG2

MS KKA

KP

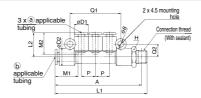
LQ

MQR

Dimensions

KM14

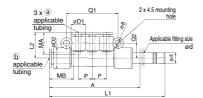




Applicable tub	ing O.D. (mm)	Connection thread R	Model	H (Width across flats)	ø D 1	ø D2	L1	L2	L3	Р	Α	Q1	Q2	M1	M2	Port B Min. port size	Weight (g)
		1/8	KM14-04-06-01S-3	13			67.1				64						18
4	6	1/4	KM14-04-06-02S-3	14	10.4	12.8	71	18	13	10.4	65.5	38.2	9.9	17	16	4.5	25
		3/8	KM14-04-06-03S-3	17			72.4				67.5						38
		1/8	KM14-04-08-01S-3				72.6				69.5						30
4	8	1/4	KM14-04-08-02S-3	17	10.4	15.2	76	19	15.5	10.4	70.5	38.2	11.1	18.5	16	6	30
		3/8	KM14-04-08-03S-3				76.4				71						38
		1/8	KM14-06-08-01S-3				79.1				76.5						31
6	8	1/4	KM14-06-08-02S-3	17	12.8	15.2	82.5	20	15.5	12.8	77	45.4	11.1	18.5	17	6	31
		3/8	KM14-06-08-03S-3				82.9				78						39
		1/4	KM14-06-10-02S-3	19			87				81.5						43
6	10	3/8	KM14-06-10-03S-3	19	12.8	18.5	87.4	21	19	12.8	82	45.4	12.8	21	17	7.5	44
		1/2	KM14-06-10-04S-3	22			91.1				84						66
		1/4	KM14-08-10-02S-3	19			93.5				88						47
8	10	3/8	KM14-08-10-03S-3	19	15.2	18.5	93.9	22.5	19	15.2	89	52.6	12.8	21	18.5	7.5	L#/
		1/2	KM14-08-10-04S-3	22			97.6				90.5						70

KM15

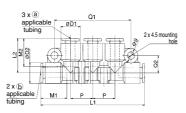




O.D.	ing (mm)	fitting size	Model	ø D1	ø D2	L1	L2	L3	Р	Q1	Q2	A	МА	МВ	Port B min. port size	Weight (g)
(a)	(b)	ød													port size	
4	6	6	KM15-04-06-3	10.4	12.8	78.5	18	13	10.4	38.2	9.9	61.5	16	17	4.5	12
*	8	8	KM15-04-08-3	10.4	15.2	85.5	19	15.5	10.4	30.2	11.1	67	10	18.5	6	24
6	8	8	KM15-06-08-3	12.8	15.2	92.5	20	15.5	12.8	45.4	11.1	74	17	18.5	6	25
0	10	10	KM15-06-10-3	12.0	18.5	98	21	19	12.0	45.4	12.8	77	17	21	7.5	37
8	10	10	KM15-08-10-3	15.2	18.5	105	22.5	19	15.2	52.6	12.8	85	18.5	21	7.5	41

KM16





Applicable tub	ing O.D. (mm)	m) Model		øD2			L3		_ n	ο.		844	840	Port B	Weight
(a)	Ф	iviodei	וטט	002	LI	LZ	LJ	L4	Р	Qι	Q2	IVI I	IVIZ	Port B Min. port size	(g)
4	4	KM16-04-04-3										16	16	3	18
4	6	KM16-04-06-3	12.8	12.8	68	20.9	16	11	14.5	50	10.5	17	16	4.5	16
6	6	KM16-06-06-3										17	17	4.5	15

Click here for applicable color caps.

Handling of One-touch Fittings

⚠ Caution

- Refer to pages 13 to 17 for "Fittings & Tubing Precautions" for the details of installation/ removal of One-touch fittings.
- 2. Connecting products with metal rods Products with metal rods cannot be connected to KQ2 series One-touch fittings. If connected, the metal rod cannot be retained by the chuck of the One-touch fitting and products with metal rods may project during pressurization, causing serious personal injury or accident.

When mounting tubes, resin plugs, reducers etc., do not press the release button. Also, do not press the release button unnecessarily before mounting them. This may cause those parts to come off.

After attaching products with attached metal rods, to the One-touch fitting, do not use tubes, resin plugs, or reducers, etc. This may cause releasing.

For details about One-touch fittings that can connect KM15 model, contact SMC.

Made to Order Specifications Please contact SMC for detailed dimensions, specifications and lead times.



1 Grease-free Specifications

Symbol	Specifications
X17	Grease-free Rubber material: NBR (With fluorine coating) Release button color: Light blue
X29	Grease-free Rubber material: NBR (With fluorine coating) Release button color: Light blue Copper-free (With electroless nickel plated)
X94	Grease-free Rubber material: FKM (With fluorine coating) Release button color: Light blue

Suffix "-X17" to the end of part number. Example) KM11-04-08-10-X17

2 Other Specifications

Symbol	Specifications
X2	Copper-free (With electroless nickel plated)
X12	Lubricant: White Vaseline Release button color: White
X34	Rubber material: FKM

Suffix "-X2" to the end of part number. Example) **KM12-04-02-6-X2** KQ2

KQB2

ΚX

KM

M

H/DL L/LL

KC

KK

KK130

DM KDM

KB

KR

KA

KQG2

KG

KFG2

MS

KKA KP


LQ

MQR

Inch size One-touch Fittings Manifold **KM Series**

Applicable Tubing: Inch size

Compact piping possible. Manifold piping possible. Many varieties (12 types) are available. One-touch fittings give the most efficient operation.



Model

	Model	Por	ting	No. of	Port B	Р	ort A siz	ze	
	Model	Port A	Port B	Port A	size	ø5/32"	ø1/4"	ø5/16"	
					ø5/16'	•			
	KM11	One-touch fitting	One-touch fitting	6, 10	ø3/8"		Port A size 05/½" 01/4" 0		
					ø 1/2"			•	
Ī	KM12	One-touch fitting	NPT thread	6, 10	NPT 1/4	•	• •		
	IXIVI I Z	One-touch litting	NFT tilleau	0, 10	NPT 3/8			•	

Applicable Tubing

Tubing material	FEP, PFA, Nylon, Soft nylon (1), Polyurethane
Tubing O.D.	ø5/32", ø1/4", ø5/16", ø3/8", ø1/2"

Note 1) Soft nylon tubing is not compatible with water.

Specifications

<u> </u>						
Model	KM11	KM12				
Fluid	Air/Water (2)					
Maximum operating pressure	1 MPa					
Proof pressure	3 MPa					
Ambient and fluid temperature	ture -5 to 60°C, Water: 0 to 40°C (No freezing					
Thread	_	ANSI/ASMEB1.20. 1-1983 (NPT thread)				

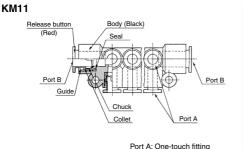
Note 2) The surge pressure must be under the maximum operating pressure.



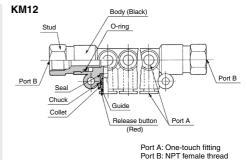
Principal Parts Material

Model	KM11	KM12				
Body	PE	BT .				
Stud	_	C3604				
Chuck	Stainless	Stainless steel 304				
Guide	Stainless steel 304, C3604					
Collet, Release button	PC	POM				
Seal, O-ring	NE	BR				

Construction



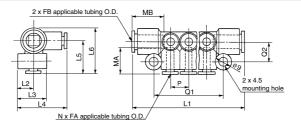
Port A: One-touch fitting Port B: One-touch fitting



Inch size One-touch Fittings Manifold **KM Series**

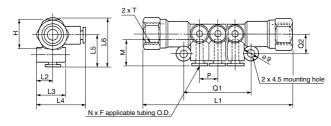
Dimensions

KM11



Applicable tubing O.D. (inch)		Model	N	1.1	L2	L3	L4	L5	L6	Р	Q1	Q2	МА	мв	Port B	Weight
FA	FB	iviodei	IN	LI	LZ	Lo	L4	LO	LO	F	ä	Q2	IVIA	IVID	Min. port size	(g)
5/32	5/16	KM11-03-09-6	6	65	10	18	29.5	19.5	27	10.6	40	12	16	18.5	6	19
9/32	9/16	KM11-03-09-10	10	86	10 1	10	29.5	19.5	21	10.6	61.5	12	16	10.5	0	26
1/4	3/8	KM11-07-11-6 6 77.8	10	19.5	7	04.5	00.5	40.0	48	13	17	21	_	30		
1/4	9/8	KM11-07-11-10	10	104	10	19.5	31.5	21.5	30.5	13.2	73.5	13	17	21	/	40
5/16	1/	KM11-09-13-6	6	85	12.7	23.7	37.7	25	25.0	15.2	52.8	15	18.5	22	9.5	41
	1/2	KM11-09-13-10	10	115	12.7	23.7	37.7	25	33.9	15.2	83	15	10.5	22	9.5	57

KM12



Applicable tubing O.D. F (inch)	T Connection thread NPT	Model	N	H (Width across flats)	L1	L2	L3	L4	L5	L6	Р	Q1	Q2	м	Port B Min. port size	Weight (g)
5/32	1/4	KM12-03-35-6	6	17.46	87	10	18	29.5	19.5	29	10.6	40	12	16	6	65
9/32	74	KM12-03-35-10	10	17.46	110	10	10	29.5	19.5	29	10.6	61.5	12	10	10 0	72
1/	1/4	KM12-07-35-6	6	17.46	95	10	10 5	21 5	21 5	31.25	13.2	48	13	17	7	82
1/4	74	KM12-07-35-10	10	17.46	121	10	19.5	31.3	21.5	31.23	13.2	73.5	13	''	l '	92
E /	2/	KM12-09-36-6	6	22.22	102	12.7	23.7	37.7	25	37.5	15.2	52.8	15	18.5	9.5	97
5/16	3/8	KM12-09-36-10	10	22.22	132	12.7	23.7	37.7	23	37.3	15.2	83	15	16.5	9.5	112

Click here for applicable color caps.

Handling of One-touch Fittings

⚠ Caution

Refer to pages 13 to 17 for "Fittings & Tubing Precautions" for the details of installation/removal of One-touch fittings.

KQ2

KQB2

KM

KF

M H/DL L/LL

KC KK

KK130

DM

KDM KB

KR KA

KQG2

KG KFG2

MS

KKA

KP LQ

MQR

Made to Order Specifications Please contact SMC for detailed dimensions, specifications and lead times.



1 Grease-free Specifications

Symbol	Specifications
X17	Grease-free Rubber material: NBR (With fluorine coating) Release button color: Light blue
X29	Grease-free Rubber material: NBR (With fluorine coating) Release button color: Light blue Copper-free (With electroless nickel plated)
X94	Grease-free Rubber material: FKM (With fluorine coating) Release button color: Light blue

Suffix "-X17" to the end of part number. Example) KM11-03-09-10-X17

2 Other Specifications

Symbol	Specifications					
X2 Copper-free (With electroless nickel plated)						
X12	Lubricant: White Vaseline Release button color: White					
X34 Rubber material: FKM						

Suffix "-X2" to the end of part number. Exampe) **KM12-03-35-6-X2**